

1.6X1.25mm BI-COLOR SMD CHIP LED LAMP

Part Number: KPTB-1612SURKCGKC

Hyper Red Green

Features

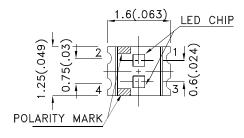
- 1.6mmx1.25mm SMT LED, 0.65mm thickness.
- Bi-color,low power consumption.
- Wide viewing angle.
- Ideal for backlight and indicator.
- Various colors and lens types available.
- Package: 2000pcs / reel.
- Moisture sensitivity level : level 3.
- RoHS compliant.

Description

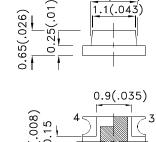
The Hyper Red source color devices are made with AlGaInP on GaAs substrate Light Emitting Diode.

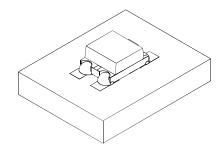
The Green source color devices are made with AlGaInP on GaAs substrate Light Emitting Diode.

Package Dimensions



SURK
$$2 \circ \longrightarrow 1$$
 CGK $4 \circ \longrightarrow 1 \longrightarrow 3$







- All dimensions are in millimeters (inches).
- 2. Tolerance is ±0.2(0.008") unless otherwise noted.

POLARITY MARK

- 3. The specifications, characteristics and technical data described in the datasheet are subject to change without prior notice.
- 4. The device has a single mounting surface. The device must be mounted according to the specifications.

SPEC NO: DSAC2363 APPROVED: WYNEC REV NO: V.19A CHECKED: Allen Liu DATE: JAN/21/2014 DRAWN: Y.Liu PAGE: 1 OF 6 ERP: 1203002054

Selection Guide

Part No.	Dice	Lens Type	lv (mcd) [2] @ 20mA		Viewing Angle [1]
			Min.	Тур.	201/2
KPTB-1612SURKCGKC	Hyper Red (AlGaInP)	- Water Clear	120	200	120°
			*40	*80	
	Green (AlGaInP)		20	50	
			*20	*50	

- 1. θ 1/2 is the angle from optical centerline where the luminous intensity is 1/2 of the optical peak value.

Electrical / Optical Characteristics at TA=25°C

Symbol	Parameter	Device	Тур.	Max.	Units	Test Conditions		
λpeak	Peak Wavelength	Hyper Red Green	645 574		nm	IF=20mA		
λD [1]	Dominant Wavelength	Hyper Red Green	630 570		nm	IF=20mA		
Δλ1/2	Spectral Line Half-width	Hyper Red Green	28 20		nm	IF=20mA		
С	Capacitance	Hyper Red Green	35 15		pF	VF=0V;f=1MHz		
VF [2]	Forward Voltage	Hyper Red Green	1.95 2.1	2.5 2.5	V	IF=20mA		
lr	Reverse Current	Hyper Red Green		10 10	uA	V _R = 5V		

Notes:

- 1.Wavelength: +/-1nm.
- Forward Voltage: +/-0.1V.
 Wavelength value is traceable to the CIE127-2007 compliant national standards.

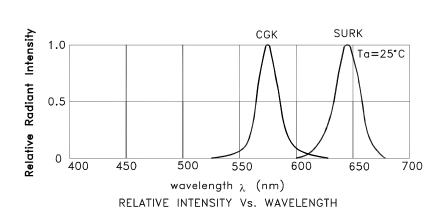
Absolute Maximum Ratings at TA=25°C

Parameter	Hyper Red	Green	Units			
Power dissipation	75	75	mW			
DC Forward Current	30	30	mA			
Peak Forward Current [1]	185	150	mA			
Reverse Voltage		V				
Operating Temperature	-40°C To +85°C					
Storage Temperature	-40°C To +85°C					

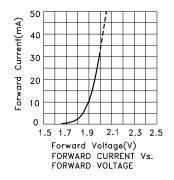
Note: 1. 1/10 Duty Cycle, 0.1ms Pulse Width.

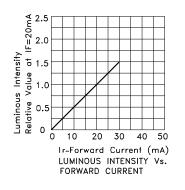
SPEC NO: DSAC2363 **REV NO: V.19A** DATE: JAN/21/2014 PAGE: 2 OF 6 APPROVED: WYNEC **CHECKED: Allen Liu** DRAWN: Y.Liu ERP: 1203002054

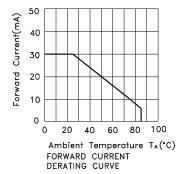
Luminous intensity/ luminous Flux: +/-15%.
 *Luminous intensity value is traceable to the CIE127-2007 compliant national standards.

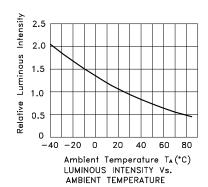


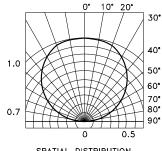
KPTB-1612SURKCGKC Hyper Red







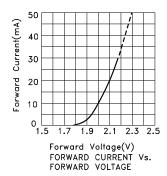


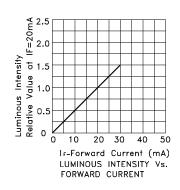


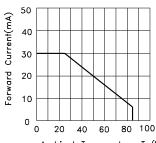
SPATIAL DISTRIBUTION

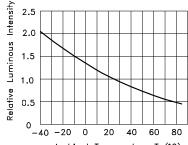
SPEC NO: DSAC2363 REV NO: V.19A DATE: JAN/21/2014 PAGE: 3 OF 6
APPROVED: WYNEC CHECKED: Allen Liu DRAWN: Y.Liu ERP: 1203002054

Green



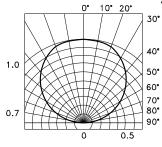












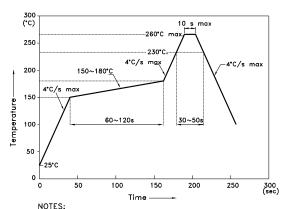
SPATIAL DISTRIBUTION

SPEC NO: DSAC2363 REV NO: V.19A DATE: JAN/21/2014 PAGE: 4 OF 6
APPROVED: WYNEC CHECKED: Allen Liu DRAWN: Y.Liu ERP: 1203002054

KPTB-1612SURKCGKC

Reflow soldering is recommended and the soldering profile is shown below. Other soldering methods are not recommended as they might cause damage to the product.

Reflow Soldering Profile For Lead-free SMT Process.



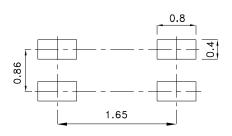
- NOTES:

 1.We recommend the reflow temperature 245°C(+/-5°C). The maximum soldering temperature should be limited to 260°C.

 2.Don't cause stress to the epoxy resin while it is exposed to high temperature.

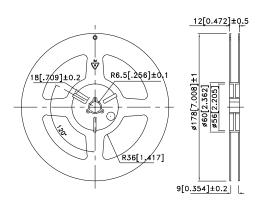
 3.Number of reflow process shall be 2 times or less.

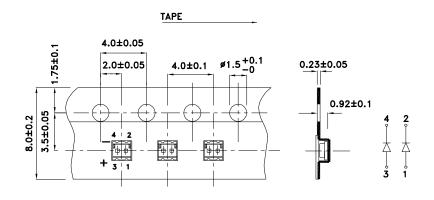
Recommended Soldering Pattern (Units: mm; Tolerance: ± 0.1)



Tape Dimensions (Units: mm)

Reel Dimension



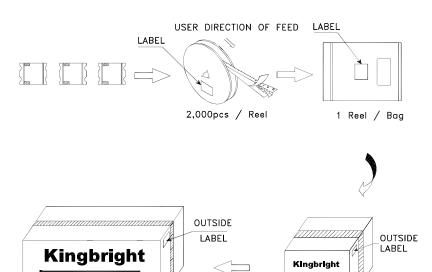


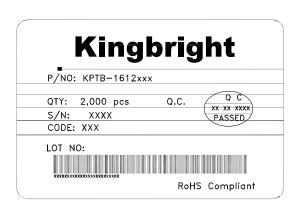
SPEC NO: DSAC2363 **REV NO: V.19A DATE: JAN/21/2014** PAGE: 5 OF 6 DRAWN: Y.Liu **APPROVED: WYNEC CHECKED: Allen Liu** ERP: 1203002054

PACKING & LABEL SPECIFICATIONS

KPTB-1612SURKCGKC

30K / 55# Box





Terms and conditions for the usage of this document

60K / 56# BOX

- 1. The information included in this document reflects representative usage scenarios and is intended for technical reference only.
- 2.The part number, type, and specifications mentioned in this document are subject to future change and improvement without notice. Before production usage customer should refer to the latest datasheet for the updated specifications.
- 3. When using the products referenced in this document, please make sure the product is being operated within the environmental and electrical limits specified in the datasheet. If customer usage exceeds the specified limits, Kingbright will not be responsible for any subsequent issues.
- 4. The information in this document applies to typical usage in consumer electronics applications. If customer's application has special reliability requirements or have life-threatening liabilities, such as automotive or medical usage, please consult with Kingbright representative for further assistance.
- 5. The contents and information of this document may not be reproduced or re-transmitted without permission by Kingbright.
- 6.All design applications should refer to Kingbright application notes available at http://www.kingbright.com/application_notes

SPEC NO: DSAC2363 REV NO: V.19A DATE: JAN/21/2014 PAGE: 6 OF 6
APPROVED: WYNEC CHECKED: Allen Liu DRAWN: Y.Liu ERP: 1203002054