



SILICON ZENER DIODES

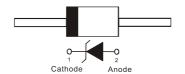
VOLTAGE 10~51 Volt POWER 5 Watt

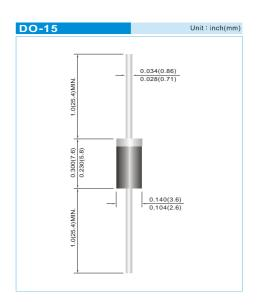
FEATURES

- Low inductance
- Plastic package has Underwriters Laboratory Flammability Classification 94V-O
- Lead free in compliance with EU RoHS 2011/65/EU directive

MECHANICAL DATA

- Case: JEDEC DO-15, Molded plastic over passivated junction
- Terminals: Solder plated, solderable per MIL-STD-750, Method 2026
- Polarity: Color band denotes cathode end
- Weight: 0.014 ounce, 0.0397 gram
- Marking: Part number





MAXIMUM RATINGS AND ELECTRICAL CHARACTERISTICS

Ratings at 25°C ambient temperature unless otherwise specified.

Parameter	Symbol	Value	Unit	
Power Dissipation (NOTE 1)	PD	5	W	
Operating Junction and StorageTemperature Range	Тл, Тэтс	-55 to +150	°C	

NOTE:

1.The testing condition of the thermal resistance (junction to ambient and junction to lead) is based on 0 mm lead length between two 10cm x 10cm copper pad

Part Number	Nominal Zener Voltage			Maximum Zener Impedance				Maximum Leakage Current	
	Vz @ Izт			Z zт @ Іzт		Zzk @ Izk		IR	VR
	Nom. V	Min. V	Max. V	Ω	mA	Ω	mA	μА	V
1N5347BS	10	9.5	10.5	2	125	125	1	5	7.6
1N5353BS	16	15.2	16.8	2.5	75	75	1	1	12.2
1N5354BS	17	16.15	17.85	2.5	70	75	1	0.5	12.9
1N5369BS	51	48.45	53.55	27	25	230	1	0.5	38.8





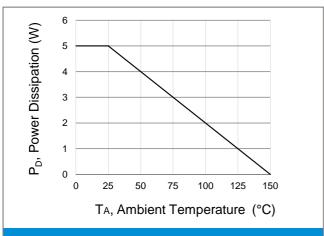


Fig.1 Steady-State Power Derating Curve

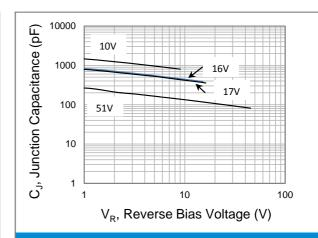


Fig.2 Typical Junction Capacitance

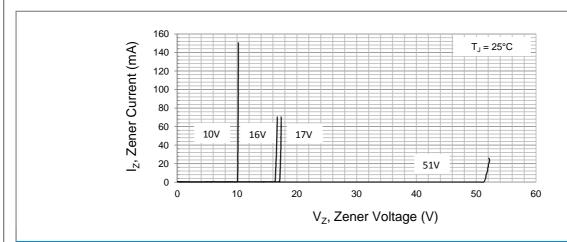


Fig.3 Typical Zener Characteristics

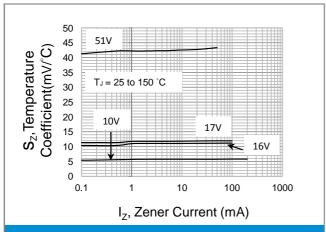


Fig.4 Temperature Coefficient As A Function Of Working Current; Typical Values





Part No_packing code_Version

1N5347BS AY 00001

1N5347BS_AY_10001

1N5347BS_B0_00001

1N5347BS_B0_10001

1N5347BS_R2_00001

1N5347BS_R2_10001

For example:



Packing Code XX					Version Code XXXXX		
Packing type	1 st Code	Packing size code	2 nd Code	HF or RoHS	1 st Code	2 nd ~5 th Code	
Tape and Ammunition Box (T/B)	Α	N/A	0	HF	0	serial number	
Tape and Reel (T/R)	R	7"	1	RoHS	1	serial number	
Bulk Packing (B/P)	В	13"	2				
Tube Packing (T/P)	Т	26mm	X				
Tape and Reel (Right Oriented) (TRR)	S	52mm	Y				
Tape and Reel (Left Oriented) (TRL)	L	PANASERT T/B CATHODE UP (PBCU)	U				
FORMING	F	PANASERT T/B CATHODE DOWN (PBCD)	D				





Disclaimer

- Reproducing and modifying information of the document is prohibited without permission from Panjit International Inc..
- Panjit International Inc. reserves the rights to make changes of the content herein the document anytime without notification. Please refer to our website for the latest document.
- Panjit International Inc. disclaims any and all liability arising out of the application or use of any product including damages incidentally and consequentially occurred.
- Panjit International Inc. does not assume any and all implied warranties, including warranties
 of fitness for particular purpose, non-infringement and merchantability.
- Applications shown on the herein document are examples of standard use and operation.
 Customers are responsible in comprehending the suitable use in particular applications.
 Panjit International Inc. makes no representation or warranty that such applications will be suitable for the specified use without further testing or modification.
- The products shown herein are not designed and authorized for equipments requiring high level of reliability or relating to human life and for any applications concerning life-saving or life-sustaining, such as medical instruments, transportation equipment, aerospace machinery et cetera. Customers using or selling these products for use in such applications do so at their own risk and agree to fully indemnify Panjit International Inc. for any damages resulting from such improper use or sale.
- Since Panjit uses lot number as the tracking base, please provide the lot number for tracking when complaining.

Mouser Electronics

Authorized Distributor

Click to View Pricing, Inventory, Delivery & Lifecycle Information:

Panjit:

1N5369BS_R2_00001 1N5369BS_AY_10001